# CAMPBELL FARRELL McDOUGAL

0

C

C



Copyright 2018 Cengage Learning. All Rights Reserved. May not be copied, scanned, or duplicated, in whole or in part. WCN 02-200-203

# BIOCHEMISTRY

### **9**TH EDITION

### Mary K. Campbell

Mount Holyoke College

### Shawn O. Farrell Colorado State University

**Owen M. McDougal** Boise State University

CENGAGE Learning

Australia • Brazil • Mexico • Singapore • United Kingdom • United States



*Biochemistry*, Ninth Edition Mary Campbell, Shawn O. Farrell, Owen McDougal

Product Director: Dawn Giovanniello Product Manager: Maureen Rosener Content Developer: Theresa Dearborn Product Assistant: Kristina Cannon Marketing Manager: Ana Albinson Content Project Manager: Teresa L. Trego Art Director: Sarah B. Cole Manufacturing Planner: Judy Inouye Production Service: MPS Limited Photo Researcher: Lumina Datamatics Text Researcher: Lumina Datamatics Text Designer: Diane Beasley Cover Designer: Delgado and Company Cover Image: © Ipatov/Shutterstock.com, © Natykach Nataliia/Shutterstock.com Compositor: MPS Limited

#### © 2018, 2015 Cengage Learning

ALL RIGHTS RESERVED. No part of this work covered by the copyright herein may be reproduced or distributed in any form or by any means, except as permitted by U.S. copyright law, without the prior written permission of the copyright owner.

### For product information and technology assistance, contact us at Cengage Learning Customer & Sales Support, 1-800-354-9706.

For permission to use material from this text or product, submit all requests online at **www.cengage.com/permissions.** Further permissions questions can be e-mailed to **permissionrequest@cengage.com.** 

Library of Congress Control Number: 2016933915

Student Edition: ISBN: 978-1-305-96113-5

Loose-leaf Edition: ISBN: 978-1-305-96195-1

#### Cengage Learning

20 Channel Center Street Boston, MA 02210 USA

Cengage Learning is a leading provider of customized learning solutions with employees residing in nearly 40 different countries and sales in more than 125 countries around the world. Find your local representative at **www.cengage.com**.

Cengage Learning products are represented in Canada by Nelson Education, Ltd.

To learn more about Cengage Learning Solutions, visit **www.cengage.com**.

Purchase any of our products at your local college store or at our preferred online store **www.cengagebrain.com**.

Printed in the United States of America Print Number: 01 Print Year: 2016 This book is dedicated to the memory of Mary Campbell, who was passionately involved in its creation. Her avid interest in writing and devotion to student engagement led to the publication of the first eight highly successful editions of this textbook.

—Mary K. Campbell

To the returning adult students in my classes, especially those with children and a full-time job . . . my applause.

-Shawn O. Farrell

My recognition and appreciation go to those who saw the potential in me that has taken so many years to develop, and to those students who are on the path to fulfilling their dreams.

-Owen M. McDougal

# **About the Authors**





### Mary K. Campbell

Mary K. Campbell was a professor emeritus of chemistry at Mount Holyoke College, where she taught for 36 years. Mary received her PhD from Indiana University and did postdoctoral work in biophysical chemistry at Johns Hopkins University. Her area of interest included researching the physical chemistry of biomolecules, specifically, spectroscopic studies of protein–nucleic acid interactions.

### Shawn O. Farrell

Shawn O. Farrell grew up in northern California and received a B.S. degree in biochemistry from the University of California, Davis, where he studied carbohydrate metabolism. He completed his Ph.D. in biochemistry at Michigan State University, where he studied fatty acid metabolism. For 18 years, Shawn worked at Colorado State University teaching undergraduate biochemistry lecture and laboratory courses. Because of his interest in biochemical education, Shawn has written a number of scientific journal articles about teaching biochemistry. He is the coauthor (with Lynn E. Taylor) of Experiments in Biochemistry: A Hands-On Approach. Shawn became interested in biochemistry while in college because it coincided with his passion for bicycle racing. An active outdoorsman, Shawn raced competitively for 17 years and now officiates at bicycle races around the world. He was the technical director of USA Cycling, the national governing body of bicycle racing in the United States for 11 years before returning to teaching at CSU in Pueblo, Colorado. He is also an avid fly fisherman, a third-degree black belt in Tae Kwon Do, and a first-degree black belt in combat hapkido. Shawn has also written articles on fly fishing for Salmon Trout Steelheader magazine. His other passions are music and foreign languages. He is fluent in Spanish and French and is currently learning to play the guitar.

On his fiftieth birthday, he had his first downhill skiing lesson and now cannot get enough of it. Never tired of education, he visited CSU again, this time from the other side of the podium, and earned his Master of Business Administration in 2008.



#### **Owen M. McDougal**

Owen M. McDougal is a professor of chemistry and biochemistry at Boise State University. He is a native of upstate New York where he earned chemistry degrees at State University of New York at Morrisville (AS) and Oswego (BS). His love of the outdoors motivated him to travel west for graduate school and pursue a PhD at the University of Utah in the laboratory of C. Dale Poulter. His work to elucidate the three-dimensional structures of neuropeptides by nuclear magnetic resonance spectroscopy involved the application of physical chemistry to address problems in biological systems. Graduate studies in the heart of the Wasatch Mountains in Utah led to his lifelong enthusiasm for mountain biking and telemark skiing. In this capacity, Owen tested his skills at competitive mountain bike racing and pursued what resulted in a ten-year stint on the National Ski Patrol. Upon completion of his PhD, Owen sought an academic environment that allowed him to share his passion for science with students in small classes. He taught general, organic, and biological chemistry at Southern Oregon University, which allowed him to hone his instructional skills. Looking to advance his love for writing, Owen shifted to a faculty position in the research intensive environment at Boise State University, where he investigates the bioactivity of marine and terrestrial natural products, including studies of food chemistry, nutraceutical products, and specialty chemicals. Owen lives in Boise, Idaho, with wife Lynette, daughters McKenzie and Riley, dog Tater, cat Melody, tortoise Touché, and rabbit Bixby.

# **Brief Contents**

1	Biochemistry and the Organization of Cells	1
2	Water: The Solvent for Biochemical Reactions	33
3	Amino Acids and Peptides	60
4	The Three-Dimensional Structure of Proteins	78
5	Protein Purification and Characterization Techniques	114
6	The Behavior of Proteins: Enzymes	141
7	The Behavior of Proteins: Enzymes, Mechanisms, and Control	168
8	Lipids and Proteins Are Associated in Biological Membranes	201
9	Nucleic Acids: How Structure Conveys Information	239
10	Biosynthesis of Nucleic Acids: Replication	270
11	Transcription of the Genetic Code: The Biosynthesis of RNA	300
12	Protein Synthesis: Translation of the Genetic Message	347
13	Nucleic Acid Biotechnology Techniques	380
14	Viruses, Cancer, and Immunology	422
15	The Importance of Energy Changes and Electron Transfer in Metabolism	467
16	Carbohydrates	490
17	Glycolysis	520
18	Storage Mechanisms and Control in Carbohydrate Metabolism	550
19	The Citric Acid Cycle	578
20	Electron Transport and Oxidative Phosphorylation	609
21	Lipid Metabolism	636
22	Photosynthesis	675
23	The Metabolism of Nitrogen	701
24	Integration of Metabolism: Cellular Signaling	732

Copyright 2018 Cengage Learning. All Rights Reserved. May not be copied, scanned, or duplicated, in whole or in part. WCN 02-200-203

# Contents

### Biochemistry and the Organization of Cells 1

- 1-1 Basic Themes 1
- 1-2 Chemical Foundations of Biochemistry 2
- 1-3 The Beginnings of Biology 6
- 1-4 The Biggest Biological Distinction— Prokaryotes and Eukaryotes 16
- 1-5 How We Classify Eukaryotes and Prokaryotes 21

**1A BIOCHEMICAL CONNECTIONS BIOTECHNOLOGY** Extremophiles: The Toast of the Industry 23

 1-6 Biochemical Energetics 25
 1B BIOCHEMICAL CONNECTIONS THERMODYNAMICS Predicting Reactions 28

Summary 29 Review Exercises 30 Further Reading 32

- Water: The Solvent for Biochemical Reactions 33
- 2-1 Water and Polarity 33
- 2-2 Hydrogen Bonds 38

2A BIOCHEMICAL CONNECTIONS CHEMISTRY How Basic Chemistry Affects Life: The Importance of the Hydrogen Bond 41

- 2-3 Acids, Bases, and pH 41
- 2-4 Titration Curves 45
- 2-5 Buffers 48

2B BIOCHEMICAL CONNECTIONS BUFFER CHEMISTRY Buffer Selection 52

**2C BIOCHEMICAL CONNECTIONS CHEMISTRY OF BLOOD** Some Physiological Consequences of Blood Buffering 54

2D BIOCHEMICAL CONNECTIONS ACIDS AND SPORTS Lactic Acid—Not Always the Bad Guy 55

Summary 56 Review Exercises 57 Further Reading 59

### 3 Amino Acids and Peptides 60

- 3-1 Amino Acids Are Three-Dimensional 60
- 3-2 Structures and Properties of Amino Acids 61

- 3-3 Amino Acids Can Act as Both Acids and Bases 66
- 3-4 The Peptide Bond 70
- 3-5 Small Peptides with Physiological Activity 72
   3A BIOCHEMICAL CONNECTIONS PHYSIOLOGY Peptide Hormones—Small Molecules with Big Effects 73
   Summary 74

Review exercises 75 Further Reading 77

### 4 The Three-Dimensional Structure of Proteins 78

- 4-1 Protein Structure and Function 78
- 4-2 Primary Structure of Proteins 79
- 4-3 Secondary Structure of Proteins 79
- 4-4 Tertiary Structure of Proteins 87
- 4-5 Quaternary Structure of Proteins 93
   4A BIOCHEMICAL CONNECTIONS MEDICINE Sickle Cell Anemia 98
- 4-6 Protein-Folding Dynamics 99
   4B BIOCHEMICAL CONNECTIONS MEDICINE Protein-Folding Diseases 104

**HOTTOPIC** Aging—Looking for the Biochemical Fountain of Youth 106

Summary 110 Review Exercises 110 Further Reading 112

### 5 Protein Purification and Characterization Techniques 114

- 5-1 Extracting Pure Proteins from Cells 114
- 5-2 Column Chromatography 117
- 5-3 Electrophoresis 123
- 5-4 Determining the Primary Structure of a Protein 125
- 5-5 Protein Detection Techniques 131 5A BIOCHEMICAL CONNECTIONS INSTRUMENTATION The Power of Mass Spectrometry 131
- 5-6 Proteomics 136

Summary 137 Review Exercises 138 Further Reading 140

### **6** The Behavior of Proteins: Enzymes 141

- 6-1 Enzyme Kinetics vs. Thermodynamics 141
   6A BIOCHEMICAL CONNECTIONS HEALTH SCIENCES Enzymes as Markers for Disease 144
- 6-2 Rate of Enzyme-Catalyzed Reactions 144
- 6-3 Enzyme–Substrate Binding 146
- 6-4 The Michaelis–Menten Approach to Enzyme Kinetics 148

6B BIOCHEMICAL CONNECTIONS NEUROSCIENCE Enzyme Lets You Enjoy Champagne 155

6C BIOCHEMICAL CONNECTIONS PHYSICAL ORGANIC CHEMISTRY

Practical Information from Kinetic Data 155

- 6-5 Examples of Enzyme-Catalyzed Reactions 156
- 6-6 Enzyme Inhibition 157

6D BIOCHEMICAL CONNECTIONS MEDICINE Enzyme Inhibition in the Treatment of AIDS 163

Summary 164 Review Exercises 164 Further Reading 167

### 7 The Behavior of Proteins: Enzymes, Mechanisms, and Control 168

- 7-1 Behavior of Allosteric Enzymes 168
- 7-2 The Concerted and Sequential Models for Allosteric Enzymes 172

7A BIOCHEMICAL CONNECTIONS MEDICINE Allosterism: Drug Companies Exploit the Concept 175

- 7-3 Control of Enzyme Activity by Phosphorylation 176
   7B BIOCHEMICAL CONNECTIONS MEDICINE An Ancient Drug Works by Stimulating a Protein Kinase 178
- 7-4 Zymogens 179
- 7-5 The Nature of the Active Site 180

**7C BIOCHEMICAL CONNECTIONS ALLIED HEALTH** Families of Enzymes: Proteases 182

- 7-6 Chemical Reactions Involved in Enzyme Mechanisms 185
- 7-7 The Active Site and Transition States 188 7D BIOCHEMICAL CONNECTIONS ALLIED HEALTH Catalytic Antibodies against Cocaine 189
- 7-8 Coenzymes 191 7E BIOCHEMICAL CONNECTIONS ENVIRONMENTAL TOXICOLOGY

Catalysts for Green Chemistry 193

HOT TOPIC Alzheimer's Disease 194

Summary 198 Review Exercises 198 Further Reading 200

### 8

### Lipids and Proteins Are Associated in Biological Membranes 201

- 8-1 The Definition of a Lipid 201
- 8-2 The Chemical Natures of the Lipid Types 201
- 8-3 Biological Membranes 208
  8A BIOCHEMICAL CONNECTIONS NUTRITION Butter versus Margarine–Which Is Healthier? 211
  8B BIOCHEMICAL CONNECTIONS BIOTECHNOLOGY Membranes in Drug Delivery 212
- 8-4 Membrane Proteins 213
- 8-5 The Functions of Membranes 216
   8C BIOCHEMICAL CONNECTIONS PHYSIOLOGY Lipid Droplets Are Not Just Great Balls of Fat 220
- 8-6 Lipid-Soluble Vitamins and Their Functions 222
   8D BIOCHEMICAL CONNECTIONS NEUROSCIENCE Vision Has Great Chemistry 224
- 8-7 Prostaglandins and Leukotrienes 228
   8E BIOCHEMICAL CONNECTIONS NUTRITION Why Should We Eat More Salmon? 229
- **HOT TOPIC** The Science of Happiness and Depression 231

Summary 236 Review Exercises 237 Further Reading 238

- 9 Nucleic Acids: How Structure Conveys Information 239
- 9-1 Levels of Structure in Nucleic Acids 239
- 9-2 The Covalent Structure of Polynucleotides 239 9A BIOCHEMICAL CONNECTIONS LAW
- Who Owns Your Genes? 244 9-3 The Structure of DNA 245
- **9B BIOCHEMICAL CONNECTIONS GENETICS** The Human Genome Project: Treasure or Pandora's Box? 252
- 9-4 Denaturation of DNA 253
- 9-5 The Principal Kinds of RNA and Their Structures 254
- 9-6 Roles for RNA 256
- 9-7 RNA and Medical Applications 260
   9C BIOCHEMICAL CONNECTIONS GENETICS Why Identical Twins Are Not Identical 262
- HOTTOPIC The Genetics of Breast Cancer 263

Summary 265 Review Exercises 266 Further Reading 268

### 10 Biosynthesis of Nucleic Acids: Replication 270

- 10-1 The Flow of Genetic Information in the Cell 270
- 10-2 Replication of DNA 270
- 10-3 DNA Polymerase 273
- 10-4 Proteins Required for DNA Replication 278
- 10-5 Proofreading and Repair 282
   10A BIOCHEMICAL CONNECTIONS GENETICS Why Does DNA Contain Thymine and Not Uracil? 287
- 10-6 DNA Recombination 288

**10B BIOCHEMICAL CONNECTIONS MICROBIOLOGY** The SOS Response in *E. coli* 290

10-7 Eukaryotic DNA Replication 291

**10C BIOCHEMICAL CONNECTIONS ALLIED HEALTH** Telomerase and Cancer 295

10D BIOCHEMICAL CONNECTIONS EVOLUTIONARY BIOLOGY Self-Replicating RNAs 296

Summary 297 Review Exercises 298 Further Reading 299

### 11 Transcription of the Genetic Code: The Biosynthesis of RNA 300

- 11-1 Overview of Transcription 300
- 11-2 Transcription in Prokaryotes 300
- 11-3 Transcription Regulation in Prokaryotes 306
   11A BIOCHEMICAL CONNECTIONS BACTERIOLOGY Riboswitches Provide Another Weapon against Pathogens 315
- 11-4 Transcription in Eukaryotes 316
- 11-5 Transcription Regulation in Eukaryotes 321
- II-6
   Noncoding RNAs
   326

   IIB
   BIOCHEMICAL CONNECTIONS MEDICINE

   A Micro RNA Helps Regenerate Nerve Synapses after Injury
   329
- 11-7 Structural Motifs in DNA-Binding Proteins 330
- 11-8 Posttranscriptional RNA Modifications 333
- 11-9 Ribozymes 338
- HOT TOPIC Epigenetics 340

Summary 342 Review Exercises 344 Further Reading 345

## Protein Synthesis: Translation of the Genetic Message 347

- 12-1 Translating the Genetic Message 347
- 12-2 The Genetic Code 347

12A BIOCHEMICAL CONNECTIONS VIROLOGY Influenza A Virus Alters the Reading Frame to Lower Its Morbidity 352

- 12-3 Amino Acid Activation 353
- 12-4 Prokaryotic Translation 356
- 12-5 Eukaryotic Translation 365 12B BIOCHEMICAL CONNECTIONS NEUROLOGY
  - Protein Synthesis Makes Memories 368
- 12-6 Posttranslational Modification of Proteins 370

12C BIOCHEMICAL CONNECTIONS GENETICS Silent Mutations Are Not Always Silent 371

12D BIOCHEMICAL CONNECTIONS BIOPHYSICAL CHEMISTRY

- Chaperones: Preventing Unsuitable Associations 373
- 12-7 Protein Degradation 374

**12E BIOCHEMICAL CONNECTIONS PHYSIOLOGY** How Do We Adapt to High Altitude? 375

Summary 376 Review Exercises 377 Further Reading 379

### 13 Nucleic Acid Biotechnology Techniques 380

- 13-1 Purification and Detection of Nucleic Acids 380
- 13-2 Restriction Endonucleases 382
- 13-3 Cloning 385
- 13-4 Genetic Engineering 391

**13A BIOCHEMICAL CONNECTIONS PLANT SCIENCE** Genetic Engineering in Agriculture 392


**13B BIOCHEMICAL CONNECTIONS ALLIED HEALTH** Human Proteins through Genetic Recombination Techniques 396

- 13-5 DNA Libraries 398 13C BIOCHEMICAL CONNECTIONS ANALYTICAL CHEMISTRY (CHROMATOGRAPHY) Fusion Proteins and Fast Purifications 399
- 13-6 The Polymerase Chain Reaction 401
- 13-7 DNA Fingerprinting 404

**13D BIOCHEMICAL CONNECTIONS FORENSICS** CSI: Biochemistry—Forensic Uses of DNA Testing 408

- 13-8 Sequencing DNA 408
- 13-9 Genomics and Proteomics 410
- HOT TOPIC CRISPR 415

Summary 417 Review Exercises 419 Further Reading 420



- 14-1 Viruses 422
- 14-2 Retroviruses 427

**14A BIOCHEMICAL CONNECTIONS MEDICINE** Viruses Are Used for Gene Therapy **428**  14-3 The Immune System 429

**14B BIOCHEMICAL CONNECTIONS MEDICINE** The First Vaccine: Bad Science Gone Good 430

**14C BIOCHEMICAL CONNECTION VIROLOGY** Viral RNAs Outwit the Immune System 442

14-4 Cancer 442

**14D BIOCHEMICAL CONNECTIONS GENETICS** Cancer: The Dark Side of the Human Genome 443

**14E BIOCHEMICAL CONNECTIONS BIOTECHNOLOGY** Nanotech Tackles Cancer 450

14F BIOCHEMICAL CONNECTIONS IMMUNOLOGY AND ONCOLOGY

Attacking the Symptoms Instead of the Disease? 451 14-5 AIDS 452

**HOT TOPIC** Stem Cells: Science and Politics 457

Summary 462 Review Exercises 464 Further Reading 465

- The Importance of Energy Changes and Electron Transfer in Metabolism 467
- 15-1 Standard States for Free-Energy Changes 467
- 15-2 A Modified Standard State for Biochemical Applications 470
- 15-3 The Nature of Metabolism 471
   15A BIOCHEMICAL CONNECTIONS THERMODYNAMICS Living Things Are Unique Thermodynamic Systems 471
- 15-4 The Role of Oxidation and Reduction in Metabolism 472
- 15-5 Coenzymes in Biologically Important Oxidation-Reduction Reactions 473
- 15-6 Coupling of Production and Use of Energy 477 15B BIOCHEMICAL CONNECTIONS PHYSIOLOGY ATP in Cell Signaling 480
- 15-7 Coenzyme A in Activation of Metabolic Pathways 483

Summary 486 Review Exercises 487 Further Reading 489

16 Carbohydrates 490

16-1 Sugars: Their Structures and Stereochemistry 490 16A BIOCHEMICAL CONNECTIONS NUTRITION AND HEALTH

Low-Carbohydrate Diets 495

16-2 Reactions of Monosaccharides 498 16B BIOCHEMICAL CONNECTIONS NUTRITION Vitamin C is Related to Sugars 499 16-3 Some Important Oligosaccharides 504

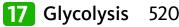
**16C BIOCHEMICAL CONNECTIONS NUTRITION** Lactose Intolerance: Why Do So Many People Not Want to Drink Milk? 506

 16-4 Structures and Functions of Polysaccharides 507
 16D BIOCHEMICAL CONNECTIONS ALLIED HEALTH Why Is Dietary Fiber So Good for You? 508

16-5 Glycoproteins 514

**16E BIOCHEMICAL CONNECTIONS ALLIED HEALTH** Glycoproteins and Blood Transfusions 515

Summary 516 Review Exercises 517 Further Reading 519



- 17-1 The Overall Pathway of Glycolysis 520
   17A BIOCHEMICAL CONNECTIONS ENVIRONMENTAL SCIENCE Biofuels from Fermentation 521
- 17-2 Conversion of Six-Carbon Glucose to Three-Carbon Glyceraldehyde-3-Phosphate 524
  - **17B BIOCHEMICAL CONNECTIONS ALLIED HEALTH** Dolphins as a Model for Humans with Diabetes **528**
- 17-3 Glyceraldehyde-3-Phosphate Is Converted to Pyruvate 531
- 17-4 Anaerobic Metabolism of Pyruvate 538

17C BIOCHEMICAL CONNECTIONS ALLIED HEALTH (Dentistry)

What Is the Connection between Anaerobic Metabolism and Dental Plaque? 539

**17D BIOCHEMICAL CONNECTIONS ALLIED HEALTH** Fetal Alcohol Syndrome 542

**17E BIOCHEMICAL CONNECTIONS CANCER RESEARCH** Using Pyruvate Kinase Isozymes to Treat Cancer 543

- 17-5 Energy Production in Glycolysis 543
- 17-6 Control of Glycolysis 544

Summary 547 Review Exercises 548 Further Reading 549

# **18** Storage Mechanisms and Control in Carbohydrate Metabolism 550

- 18-1 How Glycogen Is Degraded and Produced 550
   18A BIOCHEMICAL CONNECTIONS EXERCISE PHYSIOLOGY
   Why Do Athletes Go in for Glycogen Loading? 552
- 18-2 Gluconeogenesis Produces Glucose from Pyruvate 557
- 18-3 Control of Carbohydrate Metabolism 562

#### 18-4 Glucose Is Sometimes Diverted through the Pentose Phosphate Pathway 570

**18B BIOCHEMICAL CONNECTIONS ALLIED HEALTH** The Pentose Phosphate Pathway and Hemolytic Anemia 573

Summary 575 Review Exercises 575 Further Reading 577

### **19** The Citric Acid Cycle 578

- 19-1 The Central Role of the Citric Acid Cycle in Metabolism 578
- 19-2 The Overall Pathway of the Citric Acid Cycle 578
- 19-3 How Pyruvate is Converted to Acetyl-CoA 580
- 19-4 The Individual Reactions of the Citric Acid Cycle 584 19A BIOCHEMICAL CONNECTIONS TOXICOLOGY

Fluorine Compounds and Carbohydrate Metabolism 586

**19B BIOCHEMICAL CONNECTIONS LABELING METHODS** What Is the Origin of the  $CO_2$  Released by the Citric Acid Cycle? 588

- 19-5 Energetics and Control of the Citric Acid Cycle 593
- 19-6 The Glyoxylate Cycle: A Related Pathway 596
- 19-7 The Citric Acid Cycle in Catabolism 597
- 19-8 The Citric Acid Cycle in Anabolism 598

**19C BIOCHEMICAL CONNECTIONS EVOLUTION** Why Can't Animals Use All the Same Energy Sources as Plants and Bacteria? 599

**19D BIOCHEMICAL CONNECTION NUTRITION** Why Is It So Hard to Lose Weight? 602

19-9 The Link to Oxygen 604

Summary 605 Review exercises 607 Further Reading 608

## 20 Electron Transport and Oxidative Phosphorylation 609

- 20-1 The Role of Electron Transport in Metabolism 609
- 20-2 Reduction Potentials in the Electron Transport Chain 610
- 20-3 Organization of Electron Transport Complexes 613
- 20-4 The Connection between Electron Transport and Phosphorylation 620
- 20-5 The Mechanism of Coupling in Oxidative Phosphorylation 622
- 20-6 Shuttle Mechanisms 625 20A BIOCHEMICAL CONNECTIONS ALLIED HEALTH Sports and Metabolism 627
- 20-7 The ATP Yield from Complete Oxidation of Glucose 628

**HOT TOPIC** What Does Brown Adipose Tissue Have to Do with Obesity? 629

Summary 631 Review Exercises 633 Further Reading 634

### 21 Lipid Metabolism 636

- 21-1 Lipids Are Involved in the Generation and Storage of Energy 636
- 21-2 Catabolism of Lipids 636
- 21-3 The Energy Yield from the Oxidation of Fatty Acids 641
- 21-4 Catabolism of Unsaturated Fatty Acids and Odd-Carbon Fatty Acids 643
- 21-5 Ketone Bodies 646
- 21-6 Fatty Acid Biosynthesis 647

**21A BIOCHEMICAL CONNECTIONS GENE EXPRESSION** Transcription Activators in Lipid Biosynthesis 647

**21B BIOCHEMICAL CONNECTIONS NUTRITION** Acetyl-CoA Carboxylase—A New Target in the Fight against Obesity 650

**21C BIOCHEMICAL CONNECTIONS GENETICS** A Gene for Obesity 655

- 21-7 Synthesis of Acylglycerols and Compound Lipids 655
- 21-8 Cholesterol Biosynthesis 659 21D BIOCHEMICAL CONNECTIONS ALLIED HEALTH Atherosclerosis 667
- 21-9 Hormonal Control of Appetite 669

Summary 671 Review Exercises 672 Further Reading 673

### 22 Photosynthesis 675

- 22-1 Chloroplasts Are the Site of Photosynthesis 675 22A BIOCHEMICAL CONNECTIONS PHYSICS The Relationship between Wavelength and Energy of Light 678
- 22-2 Photosystems I and II and the Light Reactions of Photosynthesis 679
- 22-3 Photosynthesis and ATP Production 685
- 22-4 Evolutionary Implications of Photosynthesis with and without Oxygen 686

**22B BIOCHEMICAL CONNECTIONS APPLIED GENETICS** Improving the Yield of Antimalarial Plants 688

22-5 Dark Reactions of Photosynthesis Fix CO<sub>2</sub> 688 22C BIOCHEMICAL CONNECTIONS AGRICULTURE Plants Feed Animals—Plants Need Energy—Plants Can Produce Energy 688

> **22D BIOCHEMICAL CONNECTIONS GENETICS** Chloroplast Genes 694

#### 22-6 CO<sub>2</sub> Fixation in Tropical Plants 695

Summary 697 Review Exercises 698 Further Reading 699

### **23** The Metabolism of Nitrogen 701

### 23-1 Nitrogen Metabolism: An Overview 701

- 23-2 Nitrogen Fixation 702
  - 23A BIOCHEMICAL CONNECTIONS PLANT SCIENCE Why Is the Nitrogen Content of Fertilizers So Important? 704
- 23-3 Feedback Inhibition in Nitrogen Metabolism 704
- 23-4 Amino Acid Biosynthesis 705
- 23-5 Essential Amino Acids 713
- 23-6 Amino Acid Catabolism 713
  - **23B BIOCHEMICAL CONNECTIONS PHYSIOLOGY** Water and the Disposal of Nitrogen Wastes 715
- 23-7 Purine Biosynthesis 718
- 23-8 Purine Catabolism 721
- 23-9 Pyrimidine Biosynthesis and Catabolism 723
- 23-10 Conversion of Ribonucleotides to Deoxyribonucleotides 726
- 23-11 Conversion of dUDP to dTTP 727

23C BIOCHEMICAL CONNECTIONS MEDICINE Chemotherapy and Antibiotics—Taking Advantage of the Need for Folic Acid 728

Summary 728 Review Exercises 729 Further Reading 731

### 24 Integration of Metabolism: Cellular Signaling 732

- 24-1 Connections between Metabolic Pathways 732 24A BIOCHEMICAL CONNECTIONS ALLIED HEALTH Alcohol Consumption and Addiction 733
- 24-2 Biochemistry and Nutrition 734 24B BIOCHEMICAL CONNECTIONS NUTRITION Iron: An Example of a Mineral Requirement 737
- 24-3 Hormones and Second Messengers 741
- 24-4 Hormones and the Control of Metabolism 749 24C BIOCHEMICAL CONNECTIONS NUTRITION Insulin and Low-Carbohydrate Diets 751
- 24-5 Insulin and Its Effects 752 24D BIOCHEMICAL CONNECTIONS ALLIED HEALTH A Workout a Day Keeps Diabetes Away? 754

**24E BIOCHEMICAL CONNECTIONS ALLIED HEALTH** Insulin, Diabetes, and Cancer 755

HOT TOPIC G-Protein–Coupled Receptors 757

Summary 761 Review Exercises 762 Further Reading 764

Answers to Review Exercises A-1

Index I-1

# Preface

This text is intended for students in any field of science or engineering who want a one-semester introduction to biochemistry but who do not intend to be biochemistry majors. Our main goal in writing this book is to make biochemistry as clear and applied as possible and to familiarize science students with the major aspects of biochemistry. For students of biology, chemistry, physics, geology, nutrition, sports physiology, and agriculture, biochemistry impacts greatly on the content of their fields, especially in the areas of medicine and biotechnology. For engineers, studying biochemistry is especially important for those who hope to enter a career in biomedical engineering or some form of biotechnology.

Students who will use this text are at an intermediate level in their studies. A beginning biology course, general chemistry, and at least one semester of organic chemistry are assumed as preparation.

### What's New

All textbooks evolve to meet the interests and needs of students and instructors and to include the most current information. Several changes mark this edition.

**Biochemistry Hot Topics** These articles are

now conveniently located within the relevant chapters. They highlight new breakthroughs and topics in the area of biochemistry such as CRISPR, Alzheimer's disease, epigenetics, brown fat, and more!



**Updated Coverage** Each chapter in the text has been updated with the current developments and scientific findings in the biochemistry field.

### New Design and Updated Art

Illustrations throughout the text have been redrawn for improved consistency. In conjunction with the book's updated art program, a more contemporary design and color palette have been utilized.

	1				
1		-	-		
	53	2			
	83		_		
X.	12				
			•		
				/	

**Further Reading** An annotated bibliography is now provided in the Further Reading section at the end of each chapter, making these resources more easily accessible to the student.

#### HOT TOPIC CRISPR plasmids. CRISPR was first described in 1987 and fundamental research was per-formed on the genome editing approach up until a major breakthrough in 2012, when it was demonstrated that CRISPR/ Cas9 RNA-guided DNA endonuclease could be applied to mediate site-specific genome engineering in eukaryotic cells including human cells. Since 2012, well wort 1,000 studies have been published in the scientific literature and the fun-damental research on in vitro model systems has shifted to in vivo mammal testing. To understand how genome editing with the CRISPR/Cas3 method works, let's first begin with the four key components of the system CRISPR, Cas3, sgRNA, and PAM (Table 13.2). (2) site-directed zinc finger nucleases; and (3) TAL effector nucleases. This segment will focus on the most recent, powerful, broady applicable, and poten-tially impactful of these biotechnological advancements: the CRISPR/CaS9 ge-nome editing technique. Although effec-tive, site-directed zinc finger nucleases have been limited in their utility due to difficulties in the decine of proteins that the site difficulties in the decine of proteins that G enetic engineering is the process by which scientists use biotech-nology to manipulate the DNA of an organism by introducing/eliminating genes or inserting/deleting mutations to achieve desired traits. One example of achieve desired traits. One example of genetic engineering introduced earlier in this chapter is the Simplot Innate potato. Researchers at J. R. Simplot Co. Inserted genes from the wild potato into the ge-nome of the Innate potato to eliminate the production of enzymes that cause browning and bruising. The three most common methods that scientists use to have been limited in their utility due to difficulties in the design of proteins that target a DNA locus of interest, and TAL effector nucleases are challenged due to design, synthesis, and validation of pro-teins required as engineered nucleases. CRISPR/CaS9 is an RNA-based ge-nome editing strategy employing the same cellular machinery used by bacte-ita to afford them immunity to viruses or edit a genome are (1) clustered, regularly interspaced, short palindromic repeat technology in combination with the Cas9 RNA-guided nuclease (CRISPR/Cas9); ria to afford them immunity to viruses or Table 13.2 Components of the CRISPR/Cas9 genome editing system Acronym Spelled out Significance Image Loci on DNA that can serve as gen CRISPE Clustered Regularly Interspaced Palindromic Repeats Leader CRISPR associated Nuclease for cutting DNA (Cas 1...10 exist) protein 9 A construct/chimera of CRISPR RNA (crRNA) and trans-activating CRISPR RNA (tracrRNA); contains sequence information for incertion (delation er RNA Single guide ribonucleic acid

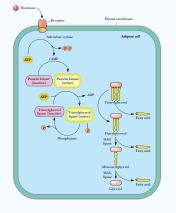
#### Table of Changes by Chapter

Chapter 1	Added summary of major types of biomolecules
Chapter 3	Expanded Biochemical Connection on oxytocin and its social effects, added four new Review Exercises
Chapter 4	Updated Biochemical Connection on prion diseases, added Hot Topic about aging
Chapter 6	Updated Biochemical Connection on enzyme markers for diseases
Chapter 7	Added new Hot Topic on Alzheimer's disease, added four new Review Exercises
Chapter 8	Added expanded Hot Topic on happiness and depression, added two new Review Exercises
Chapter 9	Added Hot Topic on breast cancer, added material on long noncoding RNA, added new section on medical applications of RNA, deleted Biochemical Connection on synthetic genome
Chapter 10	Added brief mention of replication termination
Chapter 11	Added new Hot Topic on epigenetics, deleted Biochemical Connections box about CREB, deleted Biochemical Connections about epigenetics and cancer
Chapter 13	Added new Hot Topic on clustered, regularly

interspaced, short palindromic repeat technology

in combination with the Cas9 RNA-guided nuclease (CRISPR/Cas9) method of genetic engineering, example of CRISPR/Cas9 to engineer Innate potato

- Chapter 14 Updated content on vaccine development for Ebola and advances in stem cell research
- **Chapter 16** New research findings that correlate the use of artificial sweeteners to gut microbiome, suggesting the reason diet products may not result in weight loss
- Chapter 17 Updated content associated with biofuels
- **Chapter 19** New information on the use of the compound 1080 (sodium fluoroacetate) for control of mammal populations in New Zealand
- **Chapter 20** Added a new Hot Topic on brown fat to include recent research developments demonstrating the benefits of brown adipose tissue to maintenance of healthy metabolism
- **Chapter 24** Added updated Hot Topic on G-protein– coupled receptors to include recent research on the biased agonism or functional selectivity model associated with opioid receptors



### **Proven Features**

Visual Impact Ideal for visual learners, this book's state-of-the-art approach helps students visualize key processes and understand important topics.

**Biochemical Connections** The Biochemical Connections highlight special topics of particular interest to students. Topics frequently have clinical implications, such as cancer, AIDS, and nutrition. These essays help students make the connection between biochemistry and the real-world. They are flowed in with the narrative and are placed exactly where they need to be

read in each chapter. And although they have a different presentation than the rest of the narrative, they are meant to be read with the narrative and should not be skipped. They are like crescendos in classical music—the change in tempo from the usual narrative to the unique visual presentation and voice of the Biochemical Connections prevents the student's level of interest from dipping—students are always engaged. See a full listing of Biochemical Connections boxes in the Table of Contents.

### **12B** BIOCHEMICAL CONNECTIONS Neurology

**Protein Synthesis Makes Memories** 

2.1 APPLY YOUR KNOWLEDGE pH Calculations **Apply Your Knowledge** The Apply Your Knowledge boxes are interspersed within chapters and are designed to provide students with problem-solving experience. The topics chosen are areas of study where students usually have the most difficulty. Solutions and problem-solving strategies are included, giving examples of the problem-solving approach for specific material.

### **Marginal Glossary** No flipping back and forth to read full definitions of key terms. Terms are defined in the margins.

**Early Inclusion of Thermodynamics** Select material on thermodynamics appears early in the text. Chapter 1 includes sections on energy and change, spontaneity in biochemical reactions, and life and thermodynamics. Also, Chapter 4 contains an extended section on protein-folding dynamics. We feel it is critical that students understand the driving force of biological processes and see that so much of biology (protein folding, protein–protein interactions, small molecule binding, etc.) is driven by the favorable disordering of water molecules.

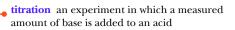
Summaries and Questions Each chapter closes with a concise summary, a broad selection of questions, and an annotated bibliography that suggests sources for further reading. The Review Exercises fall into four categories: RECALL, REFLECT AND APPLY, BIOCHEMICAL CONNECTIONS, and MATHEMATICAL. The RECALL questions are designed for students to quickly assess their mastery of the material, and the REFLECT AND APPLY questions are for students to work through more thought-provoking questions. BIOCHEMICAL CONNECTIONS questions test students on the BIOCHEMICAL CONNECTIONS essays in that chapter. The MATHEMATICAL questions are quantitative in nature and focus on calculations.

### Organization

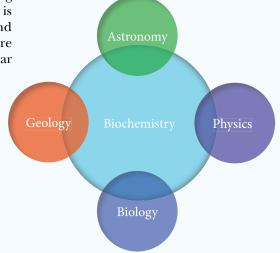
Because biochemistry is a multidisciplinary science, the first task in presenting it to students of widely varying backgrounds is to put it in context. The text is organized into four categories. The first provides the necessary background and connects biochemistry to other sciences. The next focuses on the structure and dynamics of important cellular components. This is followed by molecular biology and then intermediary metabolism.

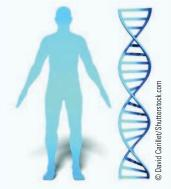
### Chapters 1 & 2: Background and Connections

- Relationship between biochemistry and other sciences, particularly concerning the origins of life
- Organic functional groups in the context of biochemistry
- Link between biochemistry and biology, especially the distinction between prokaryotes and eukaryotes and the role of organelles in eukaryotes
- Biochemical view of buffers, solvent properties of water, and other familiar general chemistry topics











### Chapters 3-8: Structure and Dynamics of Cellular Components

- Amino acids, peptides, the structure and action of proteins, including enzyme catalysis
- Thermodynamics, hydrophobic interactions
- Techniques for isolating and studying proteins
- Enzyme kinetics and mechanisms
- Structure of membranes and their lipid components

### **Chapters 9-14: Molecular Biology**

- Replication of DNA
- Transcription and gene regulation
- Biosynthesis of nucleic acids
- Translation of the genetic message and protein synthesis
- Biotechnology techniques
- Viruses, cancer, and immunology

### **Chapters 15-24: Intermediary Metabolism**

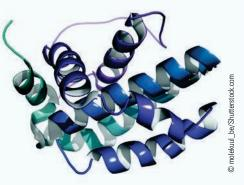
- Thermodynamic concepts applied specifically to biochemical topics such as coupled reactions
- Connection between metabolism and electron transfer (oxidation-reduction) reactions
- Coenzymes
- Overview of the metabolic pathways: glycolysis
- Glycogen metabolism, gluconeogenesis, and the pentose phosphate pathway
- Citric acid cycle, electron transport chain, and oxidative phosphorylation
- Catabolic and anabolic aspects of lipid metabolism
- Photosynthesis and carbohydrate metabolism
- Plant origin of antimalarials
- Metabolism of nitrogen-containing compounds such as amino acids, porphyrins, and nucleobases
- Integrated look at metabolism, including a treatment of hormones and second messengers
- Nutrition

③ Ashray Shah/Shutterstock.com

• Immune system

Some topics such as enzymes and the biosynthesis of nucleic acids are split into two chapters to give students ample time to fully understand the concepts involved. Some are discussed several times, such as the control of carbohydrate metabolism. Subsequent discussions make use of and build on information students have already learned. It is particularly useful to return to a topic after students have had time to assimilate and reflect on it.

This text gives an overview of important topics of interest to biochemists and shows how the remarkable recent progress of biochemistry impinges on other sciences. The length is intended to provide instructors with a choice of favorite topics without being overwhelming for the limited amount of time available in one semester.



### **Alternative Teaching Options**

The order in which individual chapters are covered can be changed to suit the needs of specific groups of students. Although we prefer an early discussion of thermodynamics, the portions of Chapters 1 and 4 that deal with thermodynamics can be covered at the beginning of Chapter 15. All of the molecular biology chapters (Chapters 9 through 14) can precede metabolism or can follow it, depending on the instructor's choice. The order in which the material on molecular biology is treated can be varied according to the preference of the instructor.

### **Alternate Editions**

Loose-Leaf Edition for Biochemistry 9e ISBN: 978-1-305-96195-1 A loose-leaf (unbound, three-hole-punched) version of *Biochemistry 9e*, which can be inserted in a binder, is also available.

### Acknowledgments

We would like to acknowledge colleagues who contributed their ideas and critiques of the manuscript. Some reviewers responded to specific queries regarding the text itself. We thank them for their efforts and their helpful suggestions.

### **Reviewers Acknowledgments**

### **Ninth Edition Reviewers**

Paul Adams, University of Kansas Kenneth Balazovich, University of Michigan Tory Hagen, Oregon State University Marcy Henrick, Appalachian College of Pharmacy Deborah Heyl-Clegg, Eastern Michigan University

### **Eighth Edition Reviewers**

Kenneth Balazovich, PhD, University of Michigan Laurent Dejean, California State University at Fresno Marcy Hernick, Virginia Tech Holly Huffman, Arizona State University Mark Kearley, Florida State University James Knopp, North Carolina State University Paul Larsen, University of California–Riverside Gerry Prody, Western Washington University Sandra Turchi, Millersville University

### **Seventh Edition Reviewers**

Paul D. Adams, University of Kansas Dan Davis, University of Arkansas Nick Flynn, Angelo State University Denise Greathouse, University of Arkansas James R. Paulson, University of Wisconsin–Oshkosh Kerry Smith, Clemson University Alexandre G. Volkov, Oakwood University

We would also like to thank the people at Cengage Learning, who were essential to the development of this book: Theresa Dearborn, content developer; Teresa Trego, senior content project manager; Maureen Rosener, product manager; and Dawn Giovanniello, product director. Thank you, Christine Myaskovsky, our intellectual property analyst, and Kathryn Kucharek, our intellectual property project manager, at Cengage. We also thank Marketing Manager Ana Albinson, Content Developer Elizabeth Woods, and Product Assistant Kristina Cannon.

Lynn Lustberg of MPS Limited served as our project manager. Photo and text research was performed by Rupesh Kumar Jayakumar, Manojkiran Chander, and Rashmi Manoharan of Lumina Datamatics.

### **Supporting Materials**

Please visit http://www.cengage.com/chemistry/campbell/biochemistry9e for information about student and instructor resources for this text.

### A Final Note from Shawn Farrell

I cannot adequately convey how impossible this project would have been without my wonderful family, who put up with a husband and father who became a hermit in the back office. I would also like to thank David Hall, book representative, for starting me down this path, and the late John Vondeling for giving me an opportunity to expand into other types of books and projects.

I met Mary Campbell in the mid-1990s when I was asked to collaborate on the fourth edition of this textbook with her. She was a fascinating individual and a visionary in this field. She believed that biochemistry should be accessible not only to the hard-core chemistry and biochemistry majors, but also to the wide range of majors that embrace biochemistry. Such was her inspiration for this one-semester text. She was very generous with her time and helped me immensely during the process of writing our first edition together. She also had a rapier wit and was a hoot to hang out with at science conventions. Her sudden passing in May 2014 was a shock to us all, and she will be sorely missed.

### A Final Note from Owen McDougal

I wish to thank my wife Lynette for her patience and support, may the road rise to meet you..., my children McKenzie and Riley for reminding me where my priorities belong, and my parents Bob and Bobbie for unconditional support and inspiration to be all I can be.

### **Chapter Outline**

- 1-1 Basic Themes 1 Biochemistry and Life 1 Origin of Life on Earth 2
- 1-2 Chemical Foundations of Biochemistry 2 Amino Acids 2 Carbohydrates 3 Nucleotides 4 Lipids 4 Functional Groups Important in Biochemistry 4
- 1-3 The Beginnings of Biology 6 The Earth and Its Age 6 Biomolecules 8 Molecules to Cells 12
- 1-4 The Biggest Biological Distinction— Prokaryotes and Eukaryotes 16 Prokaryotic Cells 17 Eukaryotic Cells 18
- 1-5 How We Classify Eukaryotes and Prokaryotes 21 Five-Kingdom Classification System 22

1A BIOCHEMICAL CONNECTIONS BIOTECHNOLOGY Extremophiles: The Toast of the Industry 23 Three-Domain Classification System 23 Eukaryotic Origins 23

1-6 Biochemical Energetics 25 Thermodynamic Principles 25 Energy Changes 26 Spontaneity in Biochemical Reactions 26 Life and Thermodynamics 27

1B BIOCHEMICAL CONNECTIONS THERMODYNAMICS Predicting Reactions 28

# Biochemistry and the Organization of Cells

### 1-1 Basic Themes

### **Biochemistry and Life**

#### How does biochemistry describe life processes?

Living organisms, such as humans, and even the individual cells of which they are composed, are enormously complex and diverse. Nevertheless, certain unifying features are common to all living things from the simplest bacterium to the human being. They all use the same types of *biomolecules*, and they all use energy. As a result, organisms can be studied via the methods of chemistry and physics.

Biochemistry can be defined in many ways. From the name, it is clear it is the chemistry of life. It combines biology and chemistry, and any given instructor may have more of a biology focus, a chemistry focus, or anything in between.

Disciplines that appear to be unrelated to biochemistry can provide answers to important biochemical questions. For example, the magnetic resonance imaging (MRI) tests that play an important role in the health sciences originated with physicists, became a vital tool for chemists, and currently play a large role in biochemical research. The field of biochemistry draws on many disciplines, and its multidisciplinary nature allows it to use results from many sciences to answer questions about the *molecular nature of life processes*. Important applications of this kind of knowledge are made in medically related fields; an understanding of health and disease at the molecular level leads to more effective treatment of illnesses of many kinds.

The activities within a cell are similar to the transportation system of a city. The cars, buses, and taxis correspond to the molecules involved in reactions (or series of reactions) within a cell. The routes traveled by vehicles likewise can be compared to the reactions that occur in the life of the cell. Note particularly that many vehicles travel more than one route—for instance, cars and taxis can go almost anywhere—whereas other, more specialized modes of transportation, such as subways and streetcars, are confined to single paths. Similarly, some molecules play multiple roles, whereas others take part only in specific series of reactions. Also, *the routes operate simultaneously*, and we shall see that this is true of the many reactions within a cell.

To continue the comparison, the transportation system of a large city has more kinds of transportation than does a smaller one. Although a small city may have only cars, buses, and taxis, a large city may have all of these plus others, such as streetcars or subways. Analogously, some reactions are found in all cells, and others are found only in specific kinds of cells. Also, more structural features are found in the larger, more complex cells of larger organisms than in the simpler cells of organisms such as bacteria.

An inevitable consequence of this complexity is the large quantity of terminology that is needed to describe it; learning considerable new vocabulary is an essential part of the study of biochemistry. You will also see many cross-references in this book, which reflect the many connections among the processes that take place in the cell.

### **Origin of Life on Earth**

The fundamental similarity of cells of all types makes speculating on the origins of life a worthwhile question. How did the components of our bodies come to be and to do the things that they do? What are the molecules of life? Even the structures of comparatively small biomolecules consist of several parts. Large biomolecules, such as proteins and nucleic acids, have complex structures, and living cells are enormously more complex. Even so, *both molecules and cells must have arisen ultimately from very simple molecules*, such as water, methane, carbon dioxide, ammonia, nitrogen, and hydrogen (Figure 1.1). In turn, these simple molecules must have arisen from atoms.

#### How did living things originate?

The way in which the Universe itself, and the atoms of which it is composed, came to be is a topic of great interest to astrophysicists as well as other scientists. Simple molecules were formed by combining atoms, and reactions of simple molecules led in turn to more complex molecules. The molecules that play a role in living cells today are the same molecules as those encountered in organic chemistry; they simply operate in a different context.

### **1-2** Chemical Foundations of Biochemistry

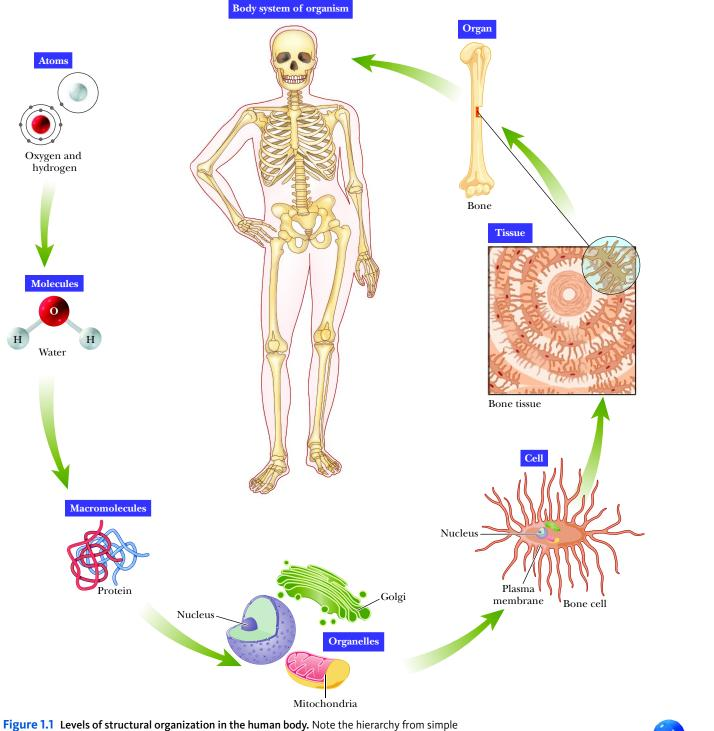
**Organic chemistry** is the study of compounds of carbon and hydrogen and their derivatives. Because the cellular apparatus of living organisms is made up of carbon compounds, biomolecules are part of the subject matter of organic chemistry. Additionally, many carbon compounds are not found in any organism, and many topics of importance to organic chemistry have little connection with living things. We are going to concentrate on the aspects of organic chemistry that we need in order to understand what goes on in living cells.

The small molecules found in the cell can usually be lumped into four basic classes. We will see these over and over again during our study of biochemistry. They are the basic building blocks of life.

### **Amino Acids**

The simplest compounds are the amino acids. They get their name from the fact that they all contain an amino group and a carboxyl group, as shown in Figure 1.2. Under physiological conditions both the carboxyl group and amino group are ionized (- $COO^-$  and  $-NH_3^+$ , respectively). Amino acids can be shown in various ways, including a structural formula or a ball and stick formula. Amino acids have a basic structure where a central carbon atom is bonded to a carboxyl group, an amino group, a hydrogen, and a variable group, called

organic chemistry the study of compounds of carbon, especially of carbon and hydrogen and their derivatives



to complex.

the R group. It is the difference between the R groups that makes each amino acid unique.

### Carbohydrates

Carbohydrates are compounds made up of carbon, hydrogen, and oxygen, with a general formula of  $(CH_2O)_n$ , where *n* is at least 3. The simplest forms are called monosaccharides, or sugars. The most common

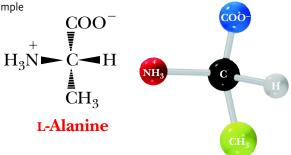


Figure 1.2 Basic structure of the amino acid, alanine.

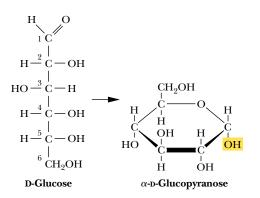
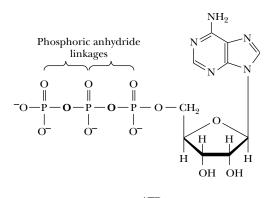
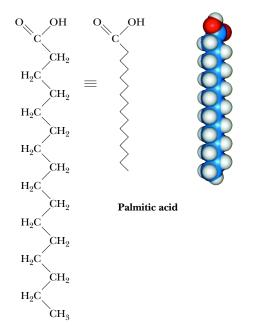


Figure 1.3 Straight chain and cyclic depictions of glucose, the most common monosaccharide.



**ATP** (adenosine-5'-triphosphate)

**Figure 1.4** The structure of ATP, an important nucleotide in energy production.



**Figure 1.5** The simple lipid palmitic acid, shown with a structural formula, an abbreviated formula, and a space-filling model.

**functional groups** groups of atoms that give rise to the characteristic reactions of organic compounds

monosaccharide is glucose, which has the formula  $C_6H_{12}O_6$ , as shown in Figure 1.3. For convenience, sugars are often drawn as a straight chain, but in solution they form cyclic structures. Simple sugars often make up much larger polymers and are used for energy storage and structural components.

### **Nucleotides**

Nucleotides are the basic unit of the hereditary materials DNA and RNA. They also form the molecular currency of the cell, adenosine triphosphate (ATP). A nucleotide is composed of a five-carbon sugar, a nitrogen-containing ring, and one or more phosphate groups. The important nucleotide, ATP, is shown in Figure 1.4. It is composed of the nitrogenous base adenine, the sugar ribose, and three phosphates.

### Lipids

The fourth major group of biochemicals consists of lipids. They are the most diverse and cannot be shown with a simple structure common to all lipids. However, they all have the common trait that they are poorly soluble in water. This is because most of their structure is composed of long chains of hydrocarbons. A simple lipid is palmitic acid, which has 16 carbons. There are several ways to depict such a lipid, as shown in Figure 1.5.

Another important lipid you have heard of is cholesterol, shown in Figure 1.6. It differs considerably in its structure from palmitic acid, but is still very insoluble in water due to the chains of carbon and the fact that it has only a single oxygen molecule in it.

### Can a chemist make the molecules of life in a laboratory?

Until the early part of the 19th century, there was a widely held belief in "vital forces," forces presumably unique to living things. This belief included the idea that the compounds found in living organisms could not be produced in the laboratory. German chemist Friedrich Wöhler performed the critical experiment that disproved this belief in 1828. Wöhler synthesized urea, a well-known waste product of animal metabolism, from ammonium cyanate, a compound obtained from mineral (i.e., nonliving) sources.

 $NH_4OCN \rightarrow H_2NCONH_2$ Ammonium Urea cyanate

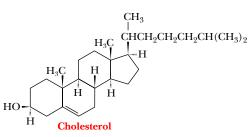
It has subsequently been shown that any compound that occurs in a living organism can be synthesized in the laboratory, although in many cases the synthesis represents a considerable challenge to even the most skilled organic chemist.

The reactions of biomolecules can be described by the methods of organic chemistry, which requires the classification of compounds according to their **functional groups**. *The reactions of molecules are based on the reactions of their respective functional groups*.

### **Functional Groups Important in Biochemistry**

Table 1.1 lists some biologically important functional groups. Note that most of these functional groups contain oxygen and nitrogen, which are among the most electronegative elements. As a result, many of these functional groups are polar, and their polar nature plays a crucial role in their reactivity. Some groups that are vitally important to organic chemists are missing from the table because molecules containing these groups, such as alkyl halides and acyl chlorides, do not have any particular applicability in biochemistry. Conversely, carbon-containing derivatives of phosphoric acid are mentioned infrequently in beginning courses on organic chemistry, but esters and anhydrides of phosphoric acid (Figure 1.7) are of vital importance in biochemistry. ATP, a molecule that is the energy currency of the cell, contains both ester and anhydride linkages involving phosphoric acid.

Important classes of biomolecules have characteristic functional groups that determine their reactions. We shall discuss the reactions of the functional groups when we consider the compounds in which they occur.



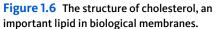


Table 1.1         Functional Groups of Biochemical Importa		emical Importance		
Class of Compound	General Structure	Characteristic Functional Group	Name of Functional Group	Example
Alkenes	$RCH = CH_2$ $RCH = CHR$ $R_2C = CHR$ $R_2C = CR_2$	c=c	Double bond	CH <sub>2</sub> =CH <sub>2</sub>
Alcohols	ROH	—ОН	Hydroxyl group	CH <sub>3</sub> CH <sub>2</sub> OH
Ethers	ROR	-0-	Ether group	CH <sub>3</sub> OCH <sub>3</sub>
Amines	RNH <sub>2</sub> R <sub>2</sub> NH R <sub>3</sub> N	-N	Amino group	CH <sub>3</sub> NH <sub>2</sub>
Thiols	RSH	—SH	Sulfhydryl group	CH <sub>3</sub> SH
Aldehydes	O II R—C—H		Carbonyl group	O II CH <sub>3</sub> CH
Ketones	$\mathbf{R} = \mathbf{C} = \mathbf{R}$		Carbonyl group	O    CH <sub>3</sub> CCH <sub>3</sub>
Carboxylic acids	$\mathbf{R} = \mathbf{C} = \mathbf{OH}$	О Ш-С-ОН	Carboxyl group	O    CH <sub>3</sub> COH
Esters	$\mathbf{R} = \mathbf{C} = \mathbf{OR}$	$\begin{bmatrix} O \\ \parallel \\ -C - OR \end{bmatrix}$	Ester group	O    CH <sub>3</sub> COCH <sub>3</sub>
Amides	$ \begin{array}{c} O \\ R - C - NR_2 \\ O \\ R - C - NHR \\ O \\ R - C - NH_2 \end{array} $		Amide group	O    CH <sub>3</sub> CN(CH <sub>3</sub> ) <sub>2</sub>
Phosphoric acid esters	$ \begin{array}{c} O \\ \parallel \\ R - O - P - OH \\ \downarrow \\ OH \end{array} $	О —О—Р—ОН — ОН	Phosphoric ester group	$\begin{array}{c} O \\ CH_3 - O - P - OH \\ 0 \\ OH \end{array}$
Phosphoric acid anhydrides	$\begin{array}{ccc} O & O \\ \parallel & \parallel \\ R - O - P - O - P - OH \\ \parallel & 0H \\ OH \\ OH \end{array}$	О —Р —О —Р —О —Р — — — — — — — — — — — — —	Phosphoric anhydride group	$\begin{array}{c} O & O \\ \parallel & \parallel \\ HO - P - O - P - OH \\ \mid & \mid \\ OH & OH \end{array}$

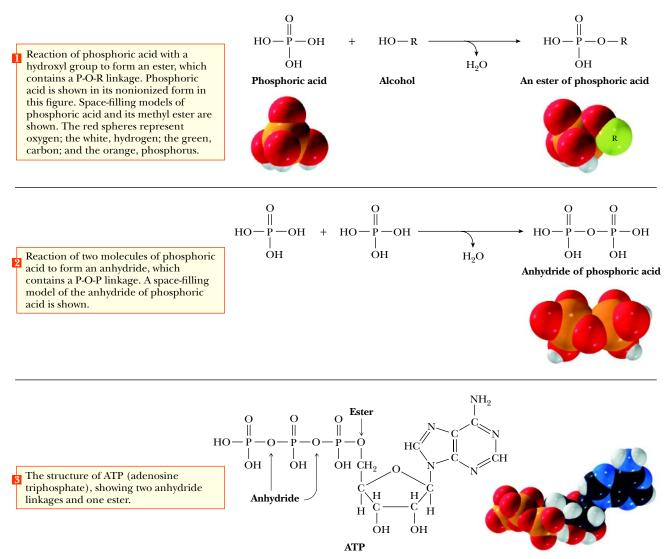


Figure 1.7 ATP and the reactions for its formation.

### **1-3** The Beginnings of Biology

### The Earth and Its Age

Although humans in general and science fiction writers in particular are fascinated by the idea of life on other planets, to date, we are aware of only one planet that unequivocally supports life: our own. The Earth and its waters are universally understood to be the source and mainstay of life as we know it. A natural first question is how the Earth, along with the Universe of which it is a part, came to be.

#### How and when did the Earth come to be?

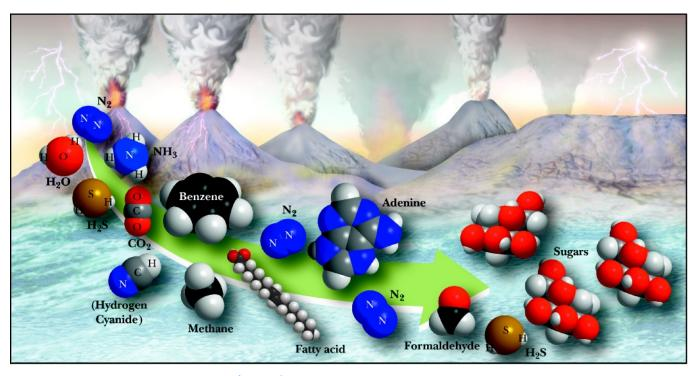
Currently, the most widely accepted cosmological theory for the origin of the Universe is the *big bang*, a cataclysmic explosion. According to big-bang cosmology, all the matter in the Universe was originally confined to a comparatively small volume of space. As a result of a tremendous explosion, this "primordial fireball" started to expand with great force. Immediately after the big bang, the Universe was extremely hot, on the order of 15 billion

 $(15 \times 10^9)$  K. (Note that Kelvin temperatures are written without a degree symbol.) The average temperature of the Universe has been decreasing ever since as a result of expansion, and the lower temperatures have permitted the formation of stars and planets. In its earliest stages, the Universe had a fairly simple composition. Hydrogen, helium, and some lithium (the three smallest and simplest elements on the periodic table) were present, having been formed in the original big-bang explosion. The rest of the chemical elements are thought to have been formed in three ways: (1) by thermonuclear reactions that normally take place in stars, (2) in explosions of stars, and (3) by the action of cosmic rays outside the stars since the formation of the galaxy. The process by which the elements are formed in stars is a topic of interest to chemists as well as to astrophysicists. For our purposes, note that the most abundant isotopes of biologically important elements such as carbon, oxygen, nitrogen, phosphorus, and sulfur have particularly stable nuclei. These elements were produced by nuclear reactions in first-generation stars, the original stars produced after the beginning of the Universe (Table 1.2). Many first-generation stars were destroyed by explosions called *supernovas*, and their stellar material was recycled to produce second-generation stars, such as our own Sun, along with our solar system. Radioactive dating, which uses the decay of unstable nuclei, indicates that the age of the Earth (and the rest of the solar system) is 4 billion to 5 billion  $(4 \times 10^9 \text{ to } 5 \times 10^9)$  years. The atmosphere of the early Earth was very different from the one we live in, and it probably went through several stages before reaching its current composition. The most important difference is that, according to most theories of the origins of the Earth, very little or no free oxygen  $(O_2)$  existed in the early stages (Figure 1.8). The early Earth was constantly irradiated with ultraviolet light from the Sun because there was no ozone  $(O_3)$  layer in the atmosphere to block it. Under these conditions, the chemical reactions that produced simple biomolecules took place.

The gases usually postulated to have been present in the atmosphere of the early Earth include  $NH_3$ ,  $H_2S$ , CO, CO<sub>2</sub>,  $CH_4$ ,  $N_2$ ,  $H_2$ , and (in both liquid and vapor forms)  $H_2O$ . However, there is less agreement on the relative amounts of these components, from which biomolecules ultimately arose. Many of the earlier theories of the origin of life postulated  $CH_4$  as

Table 1.2	Abundance of Important Elements Relative to Carbon*			
Element	Abundance in Organisms	Abundance in Universe		
Hydrogen	80–250	10,000,000		
Carbon	1,000	1,000		
Nitrogen	60-300	1,600		
Oxygen	500-800	5,000		
Sodium	10-20	12		
Magnesium	2–8	200		
Phosphorus	8–50	3		
Sulfur	4-20	80		
Potassium	6-40	0.6		
Calcium	25-50	10		
Manganese	0.25-0.8	1.6		
Iron	0.25-0.8	100		
Zinc	0.1-0.4	0.12		

\*Each abundance is given as the number of atoms relative to a thousand atoms of carbon.



**Figure 1.8** Formation of biomolecules on the early Earth. Conditions on early Earth would have been inhospitable for most of today's life. Very little or no oxygen ( $O_2$ ) existed. Volcanoes erupted, spewing gases, and violent thunderstorms produced torrential rainfall that covered the Earth. The green arrow indicates the formation of biomolecules from simple precursors.

the carbon source, but more recent studies have shown that appreciable amounts of  $\text{CO}_2$  must have existed in the atmosphere at least 3.8 billion  $(3.8 \times 10^9)$  years ago.

This conclusion is based on geological evidence: The earliest known rocks are 3.8 billion years old, and they are carbonates, which arise from  $CO_2$ . Any  $NH_3$  originally present must have dissolved in the oceans, leaving  $N_2$  in the atmosphere as the nitrogen source required for the formation of proteins and nucleic acids.

#### **Biomolecules**

#### How were biomolecules likely to have formed on the early Earth?

Experiments have been performed in which the simple compounds of the early atmosphere were allowed to react under the varied sets of conditions that might have been present on the early Earth. The results of such experiments indicate that these simple compounds react *abiotically* or, as the word indicates (a, "not," and bios, "life"), in the absence of life, to give rise to biologically important compounds such as the components of proteins and nucleic acids. Of historic interest is the well-known Miller-Urey experiment. In each trial, an electric discharge, simulating lightning, is passed through a closed system that contains  $H_2$ ,  $CH_4$ , and  $NH_3$ , in addition to  $H_2O$ . Simple organic molecules, such as formaldehyde (HCHO) and hydrogen cyanide (HCN), are typical products of such reactions, as are amino acids, the building blocks of proteins. According to one theory, reactions such as these took place in the Earth's early oceans; other researchers postulate that such reactions occurred on the surfaces of clay particles that were present on the early Earth. It is certainly true that mineral substances similar to clay can serve as catalysts in many types of reactions. Recent theories of the origin of life focus on RNA, not proteins, as the first genetic molecules. Proteins are thought to have developed later in the evolution of the earliest cells. This point does not diminish the importance of this first experiment on abiotic synthesis of biomolecules.

Recent experiments have shown it is possible to synthesize nucleotides from simple molecules by a pathway that includes a precursor that is neither a sugar nor a nucleobase, but a fragment consisting of a sugar and a part of a base. This fragment, 2-aminooxazole, is highly volatile and can vaporize and condense so as to give rise to pockets of pure material in reasonably large amounts. In turn, phosphates released by volcanic action can react with the 2-aminooxazole to produce nucleotides (Figure 1.9). The products include nucleotides that are not part of present-day RNA, but intense ultraviolet light, which was present on the early Earth, destroyed those nucleotides, leaving those found in RNA today.

Living cells today are assemblages that include very large molecules, such as proteins, nucleic acids, and polysaccharides. These molecules are larger by

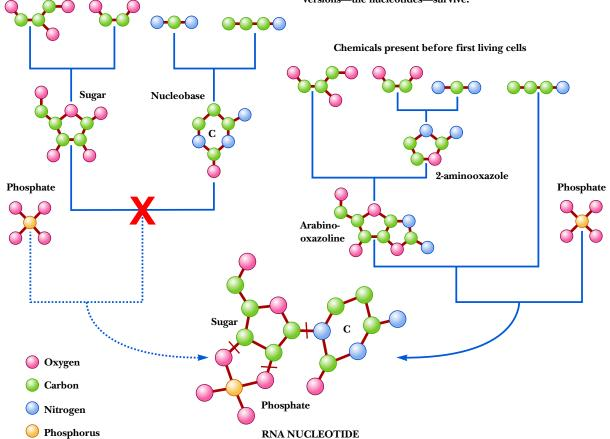
#### FAILED NUCLEOTIDES

Chemists have long been unable to find a route by which nucleobases, phosphate and ribose (the sugar component of RNA) would naturally combine to generate quantities of RNA nucleotides.

Chemicals present before first living cells

#### A NEW ROUTE

In the presence of phosphate, the raw materials for nucleobases and ribose first form 2-aminooxazole, a molecule that contains part of a sugar and part of a C or U nucleobase. Further reactions yield a full ribose-base block and then a full nucleotide. The reactions also produce "wrong" combinations of the original molecules, but after exposure to ultraviolet rays, only the "right" versions—the nucleotides—survive.



**Figure 1.9** Abiotic synthesis of nucleotides. The volatile compound 2-aminooxazole is a key intermediate that eventually gives rise to nucleotides. (*Copyright* © *Andrew Swift*)